



Chateau Helena

Conceptual Rendering Only. Copyright Ark Development Group.



Chateau Paris

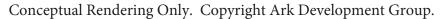
Conceptual Rendering Only. Copyright Ark Development Group.

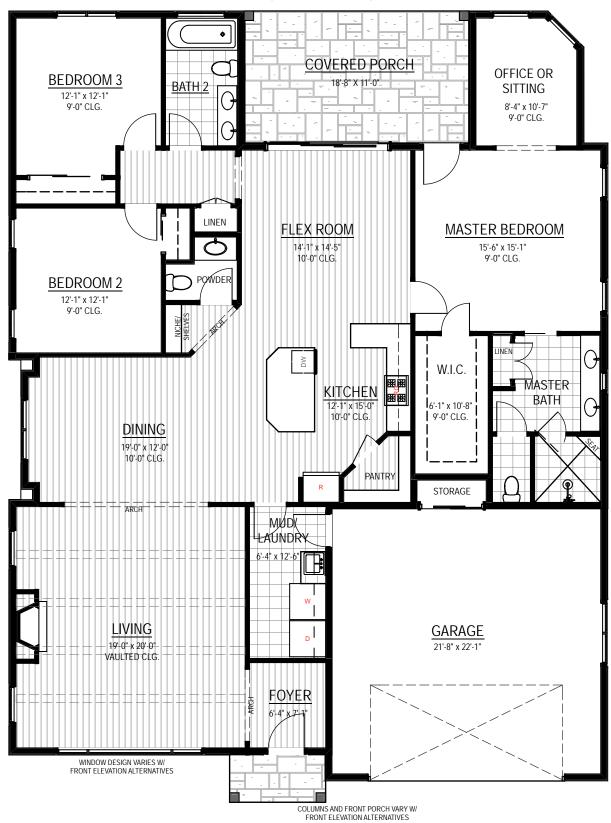
The Chateaux at the Villages of the Thoms Estate

Copyright 2013, 2014 Ark Development Group.

www.ArkDevelopment.com

Stated dimensions are measured to the exterior boundaries of the exterior walls and the centerline of the interior demising walls and, in fact, vary from residence to residence. All dimensions are approximates, and all floor plans and development plans are subject to change without prior notice, knowledge or consent of Buyer. Buyer further understands and agrees that there are various methods for calculating the square footage and the pre-construction measurements of the Residence and facilities contained in sales brochures are based upon architectural measurements. Accordingly, the size of the Unit and these facilities may vary by more than a nominal amount. Measurements are approximations and are based solely on architectural calculation. Surveyor/Engineer generated measurements are pending. Floor plans may not be to scale and serve only as artist renderings that can be changed at Developers sole discretion without prior notice, knowledge or consent of Buyer. Furniture depicted on above floor plan is for informational purposes only and is not intended to be a final statement by Developer of quantity, quality and character of furniture to be provided in the residence (if any) and may be changed, in whole or in part, by Developer, without prior notice, knowledge or consent of Buyer and therefore should not be relied upon by Buyer. Dimensions of balconies and porches depicted in the floor plans are based on the largest balconies for each residence type. Actual dimensions of balconies will vary especially on higher floors as the building sets back to comply with zoning regulations. Therefore, Buyer shall not rely upon stated balcony or porch dimensions. The photos and artists renderings in this brochure are intended merely as illustrations of the activities and concepts depicted herein. Plans and elevations are artist's renderings and may contain options which are not standard. All furniture shown not included; furniture is not intended to be provided for any residence. All features, construction details and interior finishes subject to change without notice.





Chateau Paris/Helena A

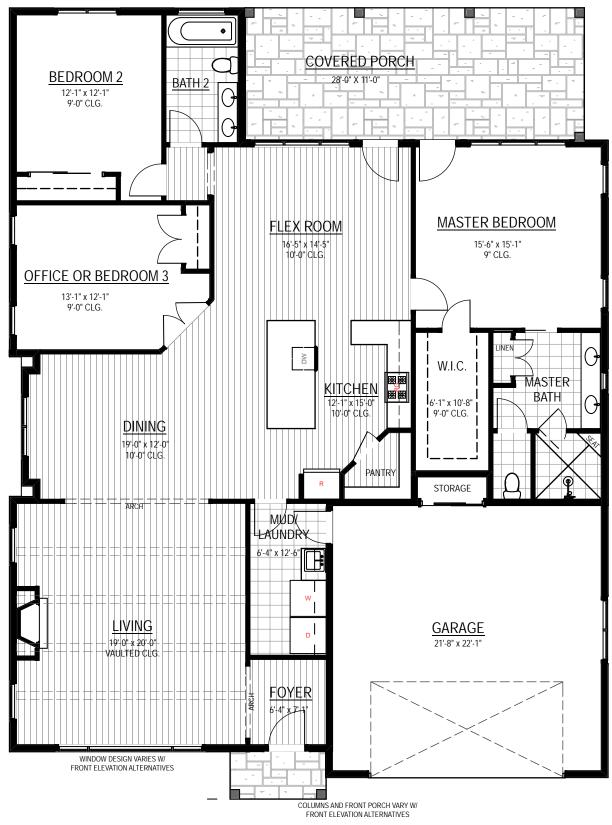
2,378 HEATED SF

532 SF GARAGE 205 SF COVERED PORCH 32 SF ENTRY PORCH

+/- 3,147 SF TOTAL UNDER ROOF



ASHEVILLE, NORTH CAROLINA



Chateau Paris/Helena B

2,276 HEATED SF

532 SF GARAGE 308 SF COVERED PORCH 32 SF ENTRY PORCH

+/- 3,148 SF TOTAL UNDER ROOF



Conceptual Rendering Only. Copyright Ark Development Group.



Chateau Paris/Helena C


2,378 HEATED SF

532 SF GARAGE 205 SF COVERED PORCH 32 SF ENTRY PORCH

+/- 3,147 SF TOTAL UNDER ROOF



ASHEVILLE, NORTH CAROLINA



Chateau Paris/Helena D

2,276 HEATED SF

532 SF GARAGE 308 SF COVERED PORCH 32 SF ENTRY PORCH +/- 3,148 SF TOTAL UNDER ROOF The Thoms Estate

ASHEVILLE, NORTH CAROLINA



Chateau Paris/Helena E

2,285 HEATED SF

532 SF GARAGE 228 SF COVERED PORCH 32 SF ENTRY PORCH

+/- 3,077 SF TOTAL UNDER ROOF





Chateau Paris/Helena F

2,110 HEATED SF

532 SF GARAGE 176 SF COVERED PORCH 32 SF ENTRY PORCH

+/- 2,850 SF TOTAL UNDER ROOF





Chateau Helena

Conceptual Rendering Only. Copyright Ark Development Group.



Chateau Paris



Chateau Helena

Conceptual Rendering Only. Copyright Ark Development Group.



Chateau Paris



Chateau Helena



Chateau Paris Version 4



Chateau Helena Version 5

Conceptual Rendering Only. Copyright Ark Development Group.

-7



